Burden of Hereditary Angioedema Attacks in Adolescents

Paula Busse¹, Cristine Radojicic², Maeve O'Connor³, Tim Craig⁴, Julie Ulloa⁵, Sherry Danese⁵, Vibha Desai⁶, Tomas Andriotti⁶, Paul Audhya⁶, Sandra Christiansen⁷

¹The Mount Sinai Hospital, New York, NY, United States; ²Duke University School of Medicine, Durham, NC, United States; ³Allergy, Asthma, & Immunology Relief of Charlotte, Charlotte, NC, United States; ⁴The Pennsylvania State University School of Medicine, States; ⁸Allergy, Asthma, & Immunology Relief of Charlotte, NC, United States; ⁴The Pennsylvania State University School of Medicine, Cambridge, MA, United States; ⁹University of California San Diego, La Jolla, CA, United States

Introduction

- Hereditary angioedema (HAE) is characterized by recurrent and unpredictable episodes of subcutaneous or submucosal swelling, which are debilitating and potentially fatal
- The onset of HAE symptoms typically occurs during childhood and may intensify significantly during puberty¹⁻³
- Consequently, adolescents with HAE may face a substantial burden
- The current analysis examined the burden of HAE attacks in adolescent patients compared to adults

Methods

- People with Type 1 and 2 HAE were recruited between April and June 2023 by the US Hereditary Angioedema Association
- The study aimed to recruit approximately 80% adults and 20% adolescents
- Participants completed a 20-minute, self-reported, online survey that asked about their last treated HAE attack
- Participants were ≥12 years old and had to have treated ≥1 HAE attack within the prior 3
 months using an approved on-demand therapy
- Quality of life (QoL) was assessed at the time of the last treated attack and "today" (i.e., current QoL), utilizing the EuroQol Five-Dimensions Five-Levels (EQ-5D-5L)
- Descriptive analyses were performed

Results

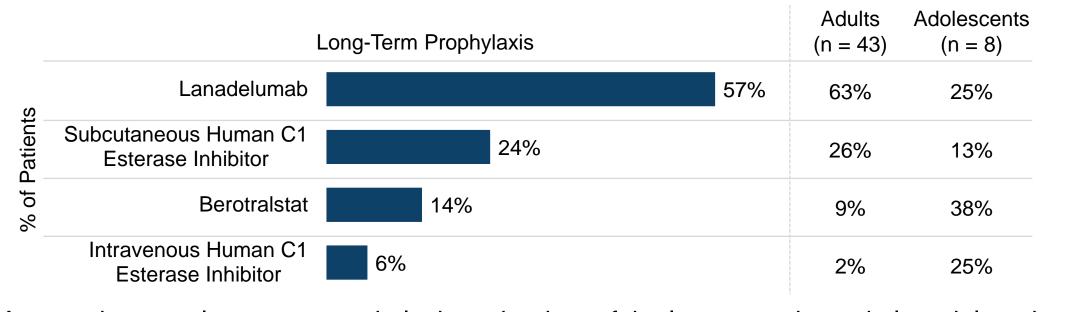
Table 1. Participant Demographics at the Time of Survey

	Total (n = 94)	Adults (85% n = 80)	Adolescents (15% n = 14)
Current Mean Age, (SD)	39.4 (17.4)	43.8 (15.0)	14.4 (1.5)
Mean Age of Diagnosis, Years (SD)	18 (12.6)	20 (12.5)	6 (4.1)
Gender			
Male	28%	21%	64%
Female	72%	79%	36%
Race/Ethnicity			
White	87%	89%	79%
Hispanic or Latino	9%	8%	14%
Black/African American	3%	3%	7%
American Indian or Alaskan Native	2%	_	14%
Asian	3%	4%	-
Other	1%	1%	_
HAE Type			
Type 1	81%	81%	79%
Type 2	19%	19%	21%
On Long-Term Prophylaxis	54%	54%	57%
Physician Diagnosed Depression, %	25%	26%	14%
Physician Diagnosed Anxiety, %	30%	29%	36%
Days Since Last Treated Attack, Median (IQR)	14 (7,28)	14 (7,28)	14 (18,28)

• Respondents included 14 (15%) adolescents with an average age of 14 years and 80 (85%) adults with an average age of 44 years (**Table 1**)

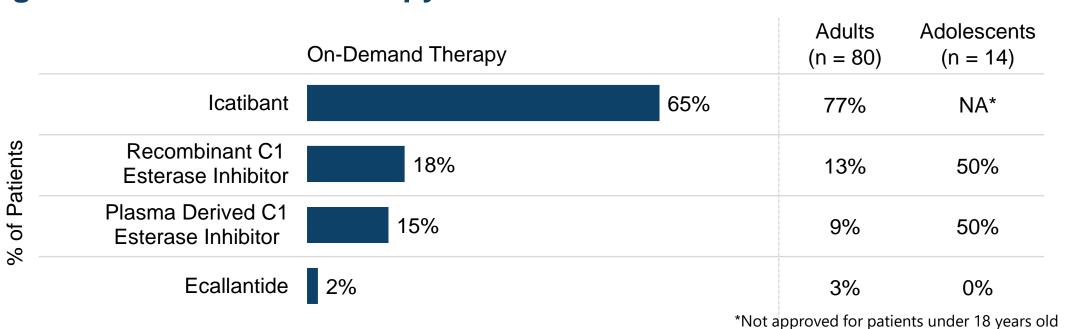
- Respondents were predominately female (72%) and White (86%). A larger proportion of the adolescent patients were male (64%) compared to adult patients (21%)
- At the time of their most recent treated attack, 54% and 57% of adults and adolescents, respectively, were on non-androgen, long-term prophylaxis
- The duration of the last HAE attack for adolescents was median 2 days (IQR = 1-3 days) and for adults median 1 day (IQR = 1-2 days)

Figure 1. Long-Term Prophylaxis at Time of Last Treated Attack (n = 51)



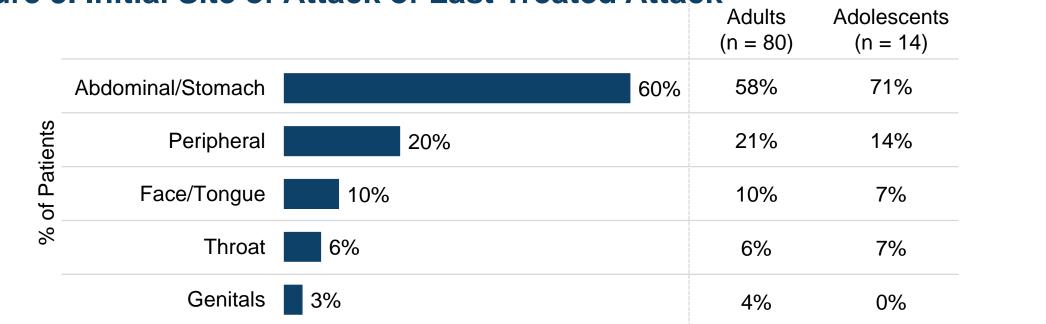
Among those on long-term prophylaxis at the time of the last treated attack, lanadelumab was the most common treatment among adults, whereas adolescents were most often treated with berotralstat (**Figure 1**)

Figure 2. On-Demand Therapy Used for Last Treated Attack



 The initial on-demand treatment was most commonly icatibant (branded and generic) for adults and recombinant C1 esterase inhibitor or plasma derived C1 esterase inhibitor for adolescents (Figure 2)

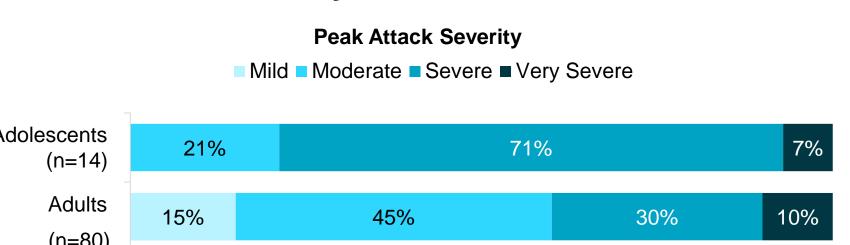
Figure 3. Initial Site of Attack of Last Treated Attack



- Over two-thirds of adolescents (n = 10) and 59% of adults (n = 47) reported that the last treated attack originated in the abdomen
- Symptoms spread from the initial site to another site in 28% of adults (n=22) and 43% of adolescents (n=6)

Results

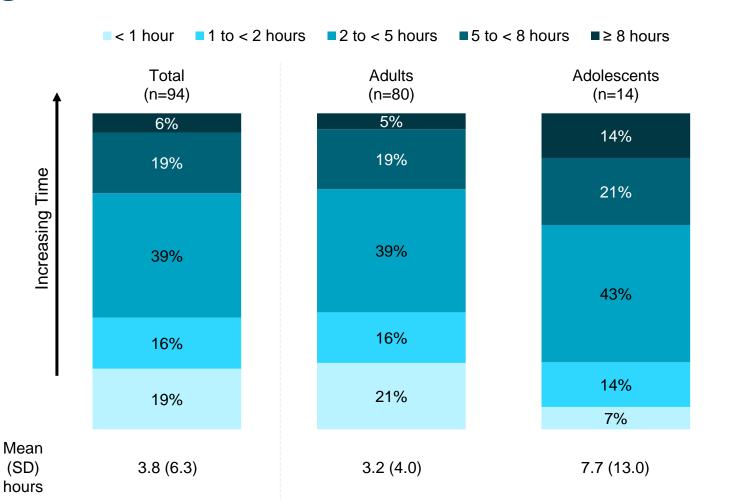
Figure 4. Peak Attack Severity



Percentage of individuals experiencing attacks

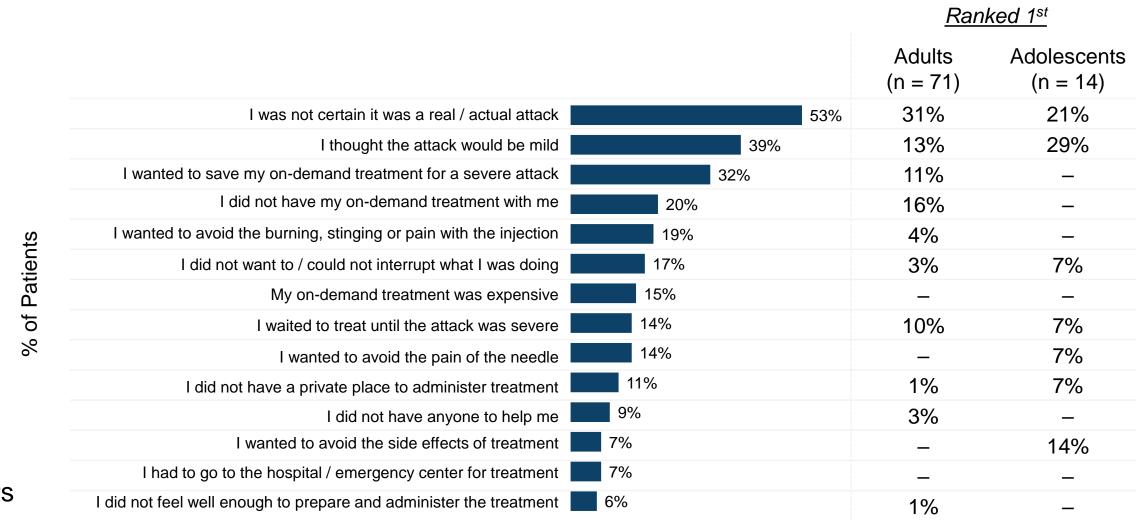
- For attack severity, 78% of adolescents rated their last attacks as severe or very severe, compared to 40% of adults (**Figure 4**)
- 29% of adolescent vs 5% of adult patients indicated they required emergency visit or hospitalization for their last attack

Figure 5. Time to On-Demand Treatment



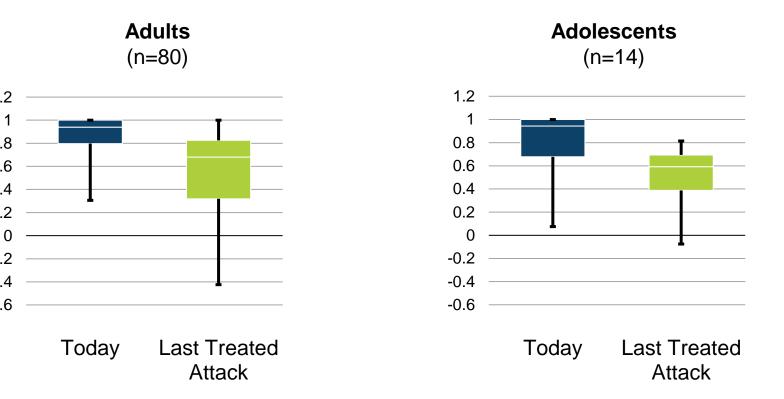
• The median recorded time from attack onset to on-demand treatment was 4 hours (interquartile range [IQR] = 2-5 hours) for adolescents and 2 hours (IQR = 1-4 hours) for adults (**Figure 5**)

Figure 6. Barriers to Treating HAE Attacks Sooner



• As seen in **Figure 6**, uncertainty as to whether they were experiencing an attack or believing that the attack would be mild were ranked as the primary reasons for not initiating treatment of the attack earlier (adolescents 21% and 29%; adults 31% and 13%)

Figure 7. EQ-5D-5L Index Values Today and Last Treated Attack



Median EQ-5D-5L score (**Figure 7**) were meaningfully lower (based on minimal important difference: 0.08) at the time of the attack (adolescents, median = 0.59, IQR = 0.39-0.69; adults, median = 0.68, IQR = 0.32-0.83) than patients' current scores (adolescents, median = 0.94, IQR = 0.68-1.0; adults, median = 0.94, IQR = 0.80-1.0)

Conclusions

- The results of our study suggest that the burden of HAE attacks may be disproportionally severe for adolescents
- Specifically, the adolescents in our cohort reported higher anxiety, attack treatment delays, proportion of patients with peak attack severity as severe and very severe, emergency visits or hospitalizations, and impact on QoL during attacks compared to adults
- Taken together, these findings suggest that adolescents with HAE may experience enhanced morbidity from HAE attacks and associated on-demand therapy
- Our investigation would support expanding efforts targeted towards improving the recognition and treatment of HAE attacks among adolescents and alternatives to currently approved on-demand treatments

Acknowledgments

The authors wish to thank Jason Allaire, PhD of Generativity Health Outcomes Research for his assistance with this poster. Funding for Dr. Allaire was provided by KalVista Pharmaceuticals.

Disclosures

Paula Busse reports consulting fees: Takeda, KalVista, CVS Specialty, BioCryst, CSL, Behring, ADArx, Astria, Pharvaris. Cristine Radojicic reports honorarium from the following participation: Medical Advisory Board- KalVista, BioCryst, CSL Behring, Astria, Safety Monitoring Board- Astria, Speakers Bureau- CSL Behring. Maeve O'Connor reports speaker/consultant/advisor or research: KalVista, Pharming, CSL, GSK, Blueprint, TEVA, AZ, Sanofi, Grifols, Abbvie. She is the Chief Medical Officer of the CIIC. Timothy Craig reports research support and consultancy: CSL Behring, Ionis, Takeda, BioCryst, BioMarin, KalVista, Pharvaris, Intellia, Astria; speaker fees: CSL Behring and Takeda; travel support: CSL Behring, Takeda, BioCryst, Julie Ulloa and Sherry Danese have received consulting fees from KalVista. Vibha Desai and Paul Audhya are employees of KalVista Pharmaceuticals. Sandra Christiansen reports advisory boards: KalVista, BioCryst, US HAEA Medical Advisory Board.

References

doi:10.1016/j.jaip.2020.08.046

- 1. Betschel S, Badiou J, Binkley K, et al. The International/Canadian Hereditary Angioedema Guideline. Allergy, Asthma &
- Clinical Immunology. 2019/11/25 2019;15(1):72. doi:10.1186/s13223-019-0376-8

 2. Busse PJ, Christiansen SC, Riedl MA, et al. US HAEA Medical Advisory Board 2020 Guidelines for the Management of Hereditary Angioedema. The journal of allergy and clinical immunology In practice. Jan 2021;9(1):132-150.e3.
- 3. Maurer M, Magerl M, Betschel S, et al. The international WAO/EAACI guideline for the management of hereditary angioedema-The 2021 revision and update. *Allergy*. Jul 2022;77(7):1961-1990. doi:10.1111/all.15214

Presented

WSAAI Annual Meeting 2024.

February 4-8, 2024 in Koloa, HI

To view this poster after the presentation,

visit KalVista Virtual Medical Booth



